JX 1-180 T10 NT20 🕢



Electric - Qmax 25 m³/h - 416 l/min (110 USgpm) - Hmax 37 m (121 ft) Code not yet assigned



Suction port Threaded - 1 1/2" ISO 228 (BSP) Delivery port Threaded - 1 1/2" ISO 228 (BSP) Qmax 25 m³/h - 416 l/min (110 USgpm) Hmax 37 m (121 ft) Solids handling 11 mm (0.4") Motor power 4 kW - 5,5 HP Motor type **IEC** standard **Cast iron frame** Motor brand CEMP Weight 110 kg (243 lb)

Product Data

Indicative picture of the product

Close-coupled self-priming centrifugal pump with electric motor

Characteristics

The J series self-priming centrifugal pumps are used in applications where a rapid priming capacity is required from demanding suction heights combined with the ability to transfer and manage polluted fluids, dirty and abrasives with suspended large diameter solids. The system is based on an inspectable pump casing which also acts as a water tank allowing a first quick priming without auxiliary systems, simplifying management of the system and reducing the time for maintenance. Within the physically permitted suction height limits, J pumps are a more comfortable and reliable solution than submersible pumps and vertical submersed impeller pumps. JX pumps include a thermocouple for back-sealing quench fluid temperature measurement. The pumping units in accordance with Directive 2014/34 / EU, have the following identification marking:

(E (Ex) II 2/2 G Ex IIB T5...T3 Gb X

Applications

Industry:

clean, dirty, sandy, muddy, neutral, alkaline, acidic liquids; low viscous petroleum products, solvents even if dirty; milk of lime, caustic soda; washing, cooling, recirculation, smoke scrubbing.

Treatment:

pumping polluted corrosive wastewater containing sand, mud or solids in suspension; dosing neutralizing liquids; pumping out settled sludge.

Benefits

1) Rapid self-priming Without foot valve up to a height of 7.5 m (24.5 ft)

2) High resistance To abrasive liquids which are turbid and sandy

3) Semi-open impeller High thickness casting impact resistant

4) Wear plate

Easily replaceable cast iron wear plate, front to the impeller

5) Easy maintenance

Removable front cover for direct access to the impeller

Naval:

loading and unloading; bilge pumping; washing, firefighting, stripping, sanitary duty and circulation.

Agriculture:

surface irrigation; liquid manure oxygenation; transfer and spraying liquid manure or fertilizers; distribution of liquid animal feed; transfer of wine must; washing.

Varisco S.r.I. has certified its Quality, Environment and Safety Management System in accordance with the requirements of the international standard ISO 9001-14001-45001, recognized by the Lloyd Register.

Data sheet: code not yet assigned © Varisco S.r.l. 2021

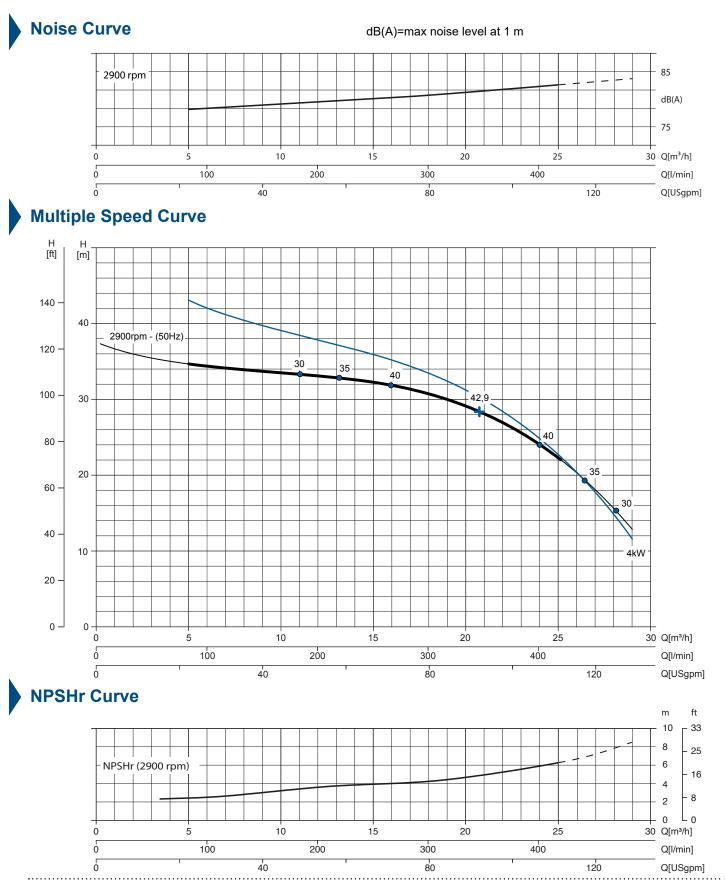
www.varisco.it

JX 1-180 T10 NT20 🤄

PERFORMANCE CURVES



Test according to UNI EN ISO 9906 standard - level 2B Test liquid: clean water, density 1.000 kg/m³ Spherical solids handling: D.11 mm (0.4") Priming time (2,900 rpm): **26s from 1,5 m (5 ft)** Installed power: **4 kW - 5,5 HP (2900 rpm)**



Data sheet: code not yet assigned © Varisco S.r.l. 2021

www.varisco.it

JX 1-180 T10 NT20 🐼



TECHNICAL DATA

Pump

J1-180
25 m³/h - 416 l/min (110 USgpm)
37 m (121 ft)
Threaded - 1 1/2" ISO 228 (BSP)
Threaded - 1 1/2" ISO 228 (BSP)
Semi-open, 4 vanes
11 mm (0.4")
EN 1561 EN-GJL-200 cast iron + QPQ
EN 1563 EN-GJS-500 cast iron + QPQ
EN 1561 EN-GJL-200 cast iron + QPQ
Check-valve, NBR
C45E EN 10083-2 steel
Silicon carbide / Silicon carbide
NBR
Liquid
"J" type - Temperature range from 0° up to 300°C
Glass - Capacity 140 cc

QPQ: type of nitrocarburizing case hardening that increases corrosion resistance, made in three steps; nitrocarburize+oxidize, polish, and post-oxidize

Motor

Mains supply (Three-phase)	220 VD/380 VY ± 5%	230 VD/400 VY ± 5%	240 VD/415 VY ± 5%
Frequency (Nominal speed)		50 Hz ± 2% / 2,900 rpm	
Absorbed current	7,5 A (Y)	7,27 A (Y)	7,03 A (Y)
Starting Current Is/In	7.4	7.7	8
Efficiency (100%)	88,1% (IE3)	88,1% (IE3)	88,1% (IE3)
Model		CEMP	
Standards		IEC 60034-1	
Construction		cast iron, TEFC	
Mounting arrangement		IM 2101 B34	
No. poles		2	
Rated power		4 kW - 5,5 HP	
Degree of protection		Ex-db IIB T4 Gb / IP55	
Markings		CE	
Insulation class/Temperature		F/80°K	
Duty type		Continuous - S1	
Temperature sensors		PTC, available as option	

Arrangement

Model	Close-coupled N
Dimensions	340 x 726 x 394 mm (13 x 28,5 x 15,5")
Coating	Polyurethane enamel, average thickness of 100 µm
Color	RAL 5010 blue (standard)
Features	Close-coupled with rigid coupling "N"
Height connection	0.2 m (10")

Optionals

Flanged ports DN40 PN16 EN1092-2 Type B
Flanged ports 1"1/2 ANSI B16.1 Class 125 R.F.

Weight

Net weight

110 kg (243 lb)

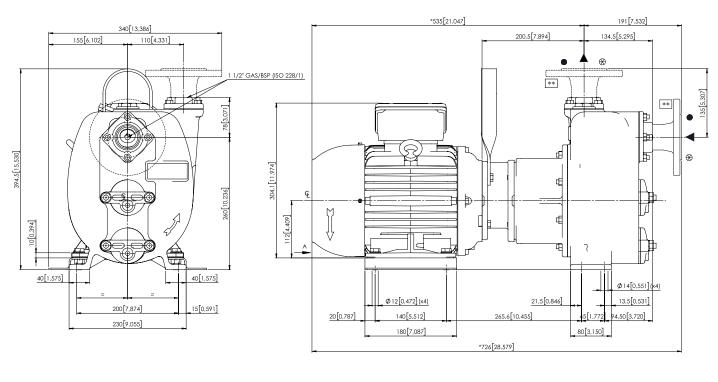
cod. 10042259 cod. 10042817

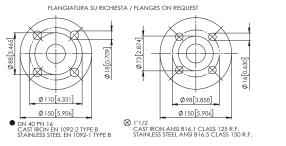
JX 1-180 T10 NT20 🐼

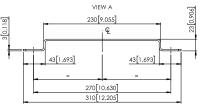


DIMENSIONS

mm [in]







PACKAGING DIMENSIONS

Dimensions

JX 1-180 T10 NT20 (L x W x H mm) Gross weight (pump + packing)

